



COMARCH AT A GLANCE



REVENUE
BILLION
PLN (2014)

1991

POLISH CAPITAL

- HEADQUARTERS
LOCATED IN

KRAKÓW

THOUSANDS



IN OVER **40** COUNTRIES



High ranking in IT analyst ratings:

Analysys Manson, EU Indrustrial R&D Investment Scoreboard, Gartner, IDC, TOP200 IDG, Truffle 100 and others.



Publicly traded on Warsaw stock exchange since 1999

Copyright Comarch 2015

COMARCH

CUSTOMERS & OFFICES WORLDWIDE



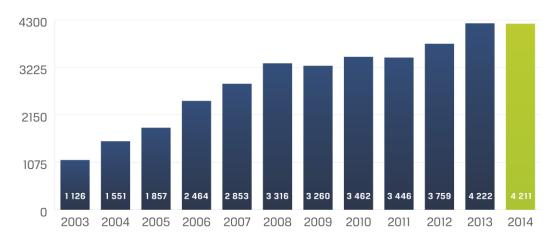


COMARCH

Copyright Comarch 2015

STABILIZATION OF EMPLOYMENT





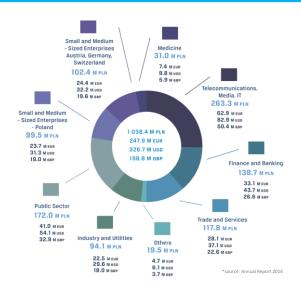
COMARCH

*source: Annual Report 2014

Copyright Comarch 2015

MARKET SALES STRUCTURE





COMARCH

Copyright Comarch 2015

GEOGRAPHICAL SALES STRUCTURE

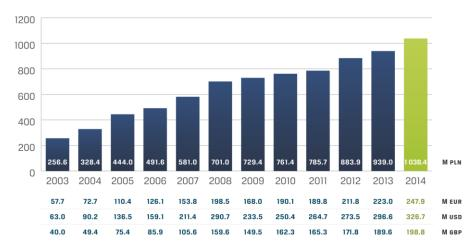




COMARCH *source: Annual Report 2014 Copyright Comarch 2015

REVENUE GROWTH



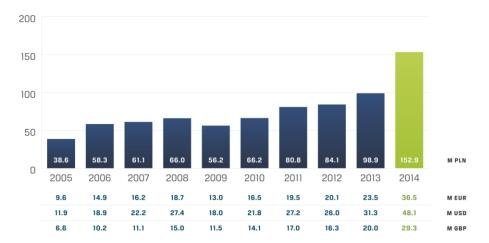


COMARCH *source: Annual Report 2014 Copyright Comarch 2015

4

EBITDA

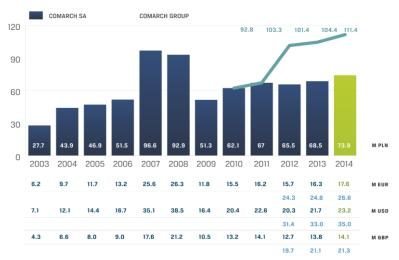




COMARCH *source: Annual Report 2014 Copyright Comarch 2015

RESEARCH AND DEVELOPMENT EXPENDITURE





COMARCH *source: Annual Report 2014 Copyright Comarch 2015

5

DIVERSIFIED PORTFOLIO OF PRODUCTS & CUSTOMERS



INDUSTRIES

Telecommunications

Retail

Transport & Tourism

Oil & Gas

Logistics

Banking

Capital Markets

Automotive

Financial Services

Insurance

Services

Consumer Products

Industrial Manufacturing

Healthcare

Public Administration

Mobility

PRODUCTS / SOLUTIONS

BSS/OSS

Business Intelligence

CRM & Loyalty Management

Enterprise Content Management

Enterprise Marketing Management

Enterprise Resource Planning

IT Management

IT Security

M2M

Mobile Applications

Multi-Enterprise Communication

Network & Service Management

Revenue Management & Billing

Risk Management

Sales Support

Supply Chain Management

SERVICES

Business Continuity

Business Process Optimization

Cloud Computing

Customer Analytics Services

Data Center

Data Protection & Security

IT Audits

IT Integration

Managed Services

Mobile Channels

OSS/BSS Transformations

Outsourcing

Professional services

Training

UPnP & DLNA Certification

Copyright Comarch 2015

DIVERSIFIED PORTFOLIO OF PRODUCTS & CUSTOMERS





COMARCH Copyright Comarch 2015

COMARCH IN BUSINESS AND EVERYDAY LIFE



215 MILLION



members of loyalty programmes implemented by Comarch



1.2 BILLION

documents stored in the implemented Comarch ECM solutions



50 000 000 000

CDR records processed by COMARCH BSS in 2014

OVER 2 MILLION

submitted PKI certificate requests per hour



300 MILLION mobile subscribers in europe served by Comarch BSS/OSS

OVER

OVER



15 THOUSAND users of Comarch loan origination/Comarch business process management systems 475 000



120 **THOUSANDS** clients use Comarch Cloud



OVER 2.7 MILLION



COMARCH

Copyright Comarch 2015

OWN INFRASTRUCTURE









COMARCH

Copyright Comarch 2015

COMARCH IN SIWITZERLAND



- Aquisition of a German company SoftM: 2008
- Aguisition of a Swiss partner of SoftM: 2012
- Offices in Arbon, Luzern
- 27 Employees
- Strategy:

ERP (enterprise ressource planning), ECM (enterprise content management), BI (business intelligence), SFA (sales force automation)

MITTELSTAND

CRM/ Loyalty

Large Mittelstand, MULTINATIONALS

Gradual, consistent & ogranic growth

COMARCH Copyright Comarch 2015

SWISS EXPERIENCE



- Flexible Labour Law (compared to France, Germany)
- = allows for flexible growth strategy and corporate employment policy within your company
- Saturated Labour Market (Unemployment Rate: 3.2%)
- = It is not easy to find employees, especially highly qualified employees
- & there is a premium to be paid
- Highly Specialised and Mature Economy
- = you need to offer state of the art products and services

COMARCH Copyright Comarch 2015

